

















Fourth Quarter 2016 Investor Presentation

Important Information





Risk Factors

Investing in our common stock involves a high degree of risk. See the section entitled "Risk Factors" in our most recent Annual Report on Form 10-K filed with the SEC on March 21, 2017 for a discussion of the risks which should be considered in connection with our Company.

Forward-Looking Statements

This presentation may contain forward-looking statements. You can identify forward-looking statements by the use of forward looking terminology such as "believes," "expects," "may," "will," "would," "could," "should," "seeks," "intends," "plans," "projects," "estimates," "anticipates," "predicts," or "potential" or the negative of these words and phrases or similar words or phrases.







Healthcare Trust, Inc. (including, as required by context, Healthcare Trust Operating Partnership, L.P. and its subsidiaries, the "Company" or "HTI") invests in healthcare real estate, such as seniors housing and medical office buildings ("MOB"), in the United States for investment purposes.

Investment Objectives



Our principal investment objectives are:

- to acquire a diversified portfolio of healthcare-related assets, including medical office buildings, seniors housing and other healthcare-related facilities, that generate sustainable growth in cash flow from operations in order to pay monthly cash distributions (a portion of the distributions paid in cash has exceeded the cash flow and has been paid out of cash on hand and proceeds from the initial public offering ("IPO");
- to preserve, protect and return the investors' capital contributions; and
- to realize growth in the value of our investments upon our ultimate sale of such investments.

We previously announced that our board of directors (the "Board") established a special committee (the "Special Committee") comprised entirely of independent directors to evaluate various options in connection with a strategic review to identify, examine, and consider a range of strategic alternatives available to the Company with the objective of maximizing shareholder value (the "Strategic Review"). The Special Committee engaged financial advisors and the Board retained special legal counsel in connection with the Strategic Review. On October 6, 2016, we announced that the Special Committee had concluded the Strategic Review and recommended that we continue to focus on managing and strengthening our assets. With the Strategic Review process now complete, the Special Committee has been terminated by the Board.

Portfolio Snapshot





	¢2.26	8.4
163 Assets	\$2.36 Billion Invested	Million Square Feet
		Teet

ASSETS	
Medical Office Buildings	
Seniors Housing – Operating	38
Seniors Housing – NNN	20
Post-Acute Care/Skilled Nursing	18
Hospitals	4
Land	2
Development	1
_	

	МОВ	Seniors Housing – Operating	Seniors Housing - NNN	Post Acute/ Skilled Nursing	Hospitals
Occupancy ¹	92.6%	90.6%	100.0%	68.7%	77.6%
Weighted Avg. Lease Term	4.8 Years	N/A	13.2 Years	12.6 Years	9.3 Years







1 Revenues for our triple-net leased ("NNN") healthcare facilities generally consist of fixed rental amounts (subject to annual contractual escalations) received from our tenants in accordance with the applicable lease terms and do not vary based on the underlying operating performance of the properties. As of December 31, 2016, properties leased to our seniors housing — triple net leased and post acute/skilled nursing tenants had operating occupancies of approximately 83.9% and 76.0%, respectively. While operating occupancy rates may affect the profitability of our tenants' operations, they do not have a direct impact on our revenues or financial results. Operating occupancy statistics for our seniors housing — triple net leased and post acute/skilled nursing facilities are compiled through reports from tenants and have not been independently validated by us. The terms of leases with tenants in our hospital facilities do not require reporting of operating occupancy statistics to us and, as such, no operating occupancy information for our hospital facilities is included herein.

Financial Overview





Healthcare Trust, Inc.

Balance Sheet Metrics – December 31, 2016

(all in \$000s)

(un in \$000s)	
Total Real Estate Investments, at Cost	\$2,355,262
Less: Accumulated Depreciation	(241,027)
Total Real Estate Investments, Net	2,114,235
Cash and Cash Equivalents	29,225
Other Assets	50,245
Total Assets	\$2,193,705
Debt Outstanding:	
Mortgage Notes Payable (1)	\$143,804
Credit Facilities	481,500
Total Debt Outstanding	625,304
Other Liabilities	64,075
Total Liabilities	689,379
Total Equity	1,504,326
Total Liabilities and Equity	\$2,193,705
Total Secured Debt / Total Assets	28.5%

⁽¹⁾ Mortgage Notes Payable reflects the gross payable balance and excludes \$1.5 million of net deferred financing costs and \$0.5 million of net mortgage premiums and discounts.

- Leverage is currently well below the target leverage as set forth in the investment guidelines in the Prospectus.
- Low secured debt outstanding provides ample opportunity to expand the balance sheet.
- Additional leverage and acquisitions could assist in distribution coverage from cash flow from operations.
- Estimated per-share net asset value as of December 31, 2016 of \$21.45 was approved by the Company's independent directors on March 30, 2017 in compliance with FINRA 15-02. The estimated per-share net asset value will be used to determine the prices paid for repurchases pursuant to the share repurchase program ("SRP") and will be used as the offering price for shares sold pursuant to the distribution reinvestment plan ("DRIP").

Corporate Initiatives



- **Strategic Review Concluded:** On October 6, 2016, HTI announced that the Special Committee had concluded the Strategic Review and recommended that the Company continue to execute its business plan and focus on managing and strengthening its assets.
- Actively manage assets to optimize profitability: Management continues to actively manage the portfolio, which includes: incremental leasing; where possible, replacing under performing managers; and replacing tenants for improved earnings and value.
 - Access additional debt sources: Total secured debt to total assets remains low at 28.5% as of December 31, 2016. Additional leverage is expected to improve cash flow and distribution coverage.
- Fannie Mae Credit Facilities: On October 31, 2016, HTI entered into two separate Fannie Mae master credit facility agreements for initial aggregate borrowings of \$60 million. The Company may request additional advances under the credit facilities by either borrowing-up on the existing properties or by adding additional properties to the collateral pool.
- **Deploy additional capital:** HTI will continue to focus on the most attractive sectors in healthcare, particularly medical office and seniors housing.

Portfolio Initiatives





Focus of HTI for 2016 was to improve portfolio performance by strengthening the Company's asset management platform. The following initiatives were completed during 2016:

- Increased staffing in asset management during the first half of 2016.
- Replaced several underperforming operators and/or tenants in seniors housing and skilled nursing assets.
- Increased leasing focus on the medical office and hospital portfolios.
- Disposed of several non-core assets.

Seniors Housing Portfolio:

• Transitioned management of 16 assets during the second half of 2016 and anticipate the transition of management of additional assets during the first half of 2017.

Skilled Nursing Portfolio:

- Terminated the delinquent tenant of six Illinois skilled nursing facilities and appointed a receiver to operate the portfolio during 4Q16.
- In 1Q17, HTI terminated the delinquent tenant of eight Missouri properties and leased to a new operator with purchase option equal to or greater than the HTI basis.

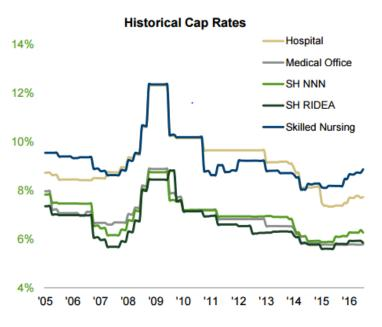
Medical Office Building and Hospital Portfolio:

- During 4Q16, executed leases and letters of intent ("LOIs") to lease currently vacant space over the next 18 months.
- Continue to execute and negotiate lease extensions with existing tenants (extends lease maturities) and leases and LOIs with new tenants for the purpose of generating incremental net operating income.

Healthcare Market Overview







Green Street Advisors: Health Care Sector Update, February 24, 2017

- Medical office fundamentals are healthy. Green Street expects 2.3% annual NOI growth for medical office properties between 2017 and 2021.
- Medical office remains an attractive sector due to stable cap rates, no direct government reimbursement exposure and growing demand from tenants and investors. However, the prospect of the Affordable Care Act repeal remains an uncertainty.
- Investor demand for seniors housing remains strong. We continue to focus on local markets where supply/demand fundamentals are attractive.
- We remain cautious on skilled nursing facilities as many operators are struggling with Medicaid reimbursement.



Investing in Healthcare: Why Now?

Healthcare is a \$3.4 trillion industry projected to grow to over \$5.5 trillion by 2025¹

Rising Demand
Due to Aging
Demographics

Affordable
Care Act
Increased
Access to
Healthcare;
Rise in Demand

Significant Growth in Healthcare Industry & Employment

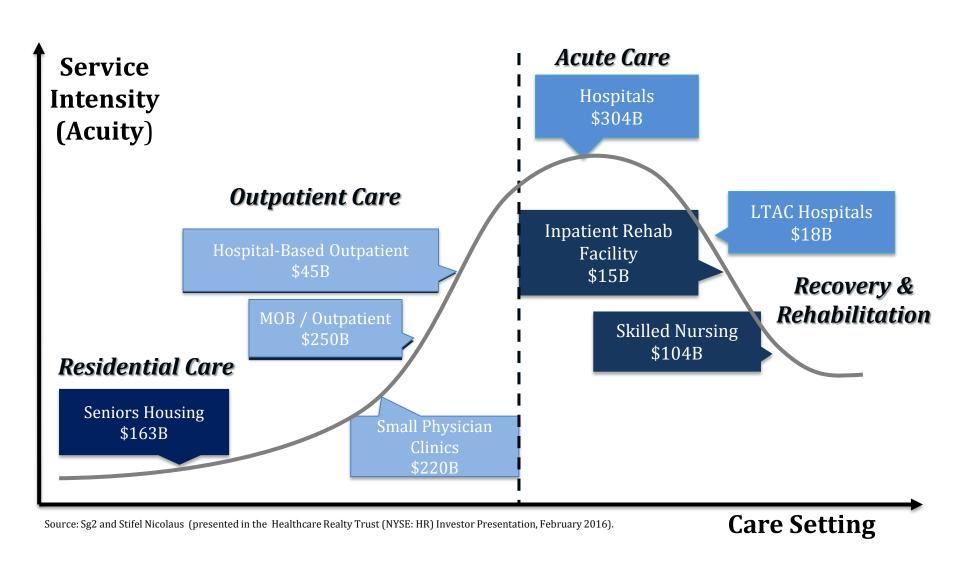
Deeply Fragmented Industry

Healthcare Market Opportunity





Healthcare Landscape - More than \$1 Trillion of Healthcare Real Estate Value



Organizational Leadership







Leslie D. Michelson | Non-Executive Chairman, Audit Committee Chair

Mr. Michelson has served as the chairman and chief executive officer of Private Health Management, a retainer-based primary care medical practice management company since April 2007. Mr. Michelson served as Vice Chairman and Chief Executive Officer of the Prostate Cancer Foundation, the world's largest private source of prostate cancer research funding, from April 2002 until December 2006 and served on its board of directors from January 2002 until April 2013. Mr. Michelson received his B.A. from The Johns Hopkins University in 1973 and a J.D. from Yale Law School in 1976.



W. Todd Jensen | Interim Chief Executive Officer and President

Mr. Jensen currently serves as Interim Chief Executive Officer and President of the Company. He is also Chief Investment Officer of our advisor, Healthcare Trust Advisors, LLC (the "Advisor"). He has over 25 years of executive experience in healthcare real estate and has acquired, developed, financed, leased or managed more than \$5 billion of healthcare property. He earned an MBA in Finance from the Wharton Graduate School of the University of Pennsylvania and a B.A. from Kalamazoo College.



Katie P. Kurtz | Chief Financial Officer, Secretary and Treasurer

Ms. Kurtz currently serves as the Chief Financial Officer, Treasurer and Secretary of the Company. Ms. Kurtz is also Senior Vice President, Finance for AR Global Investments, LLC ("AR Global"), the parent of the Company's sponsor. She is a certified public accountant in New York State, holds a B.S. in Accountancy and a B.A. in German from Wake Forest University and a Master of Science in Accountancy from Wake Forest University.



Janet Pirrello | Senior Vice President, Asset Management

Ms. Pirrello currently serves as Senior Vice President with a primary focus on asset management of the seniors housing portfolio. Ms. Pirrello brings to the Company over 25 years of real estate experience, with a particular emphasis on seniors housing properties. Recent positions held include Managing Director of Blue Moon Capital Partners LLC, a strategic capital source to seniors housing operating partners, and Senior Vice President for Bay North Capital. She holds a B.S from Bentley University.



Sean Leahy | Vice President, Asset Management

Mr. Leahy currently serves as Vice President with a focus on asset management of the medical office portfolio. Mr. Leahy served as a member of the management team of American Realty Capital Healthcare Trust, Inc., which was sold to Ventas, Inc. (NYSE: VTR) in January 2015. Prior to joining AR Global, Mr. Leahy was a Regional Vice President of Asset Management for Healthcare Trust of America, Inc. and Director of Portfolio Management and Director of Real Estate for Cole Real Estate Investments.

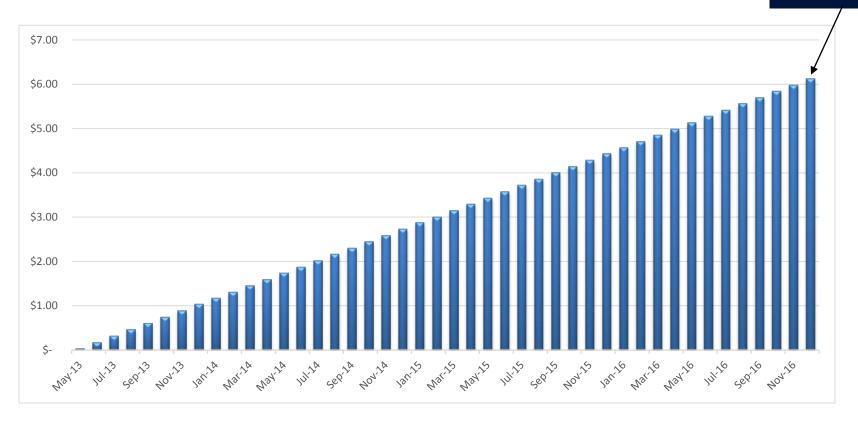
Consistent Distributions





Since inception through December 31, 2016, Healthcare Trust, Inc. has paid out \$6.13 per share of regular distributions in cash and pursuant to the DRIP.

\$6.13 per share (cumulative) (1)



⁽¹⁾ Totals as of each period presented represent cumulative distributions per share paid to stockholders of record who have held shares since May 24, 2013, the date when our distributions began to accrue. On April 9, 2013, our board of directors authorized, and we declared, distributions of \$1.70 per annum, per share of common stock. On March 3, 2017, the Company's board of directors authorized a decrease in the annualized distribution from \$1.70 per annum to \$1.45 per annum effective as of April 1, 2017. A portion of the distributions paid in cash has exceeded the cash flow and has been paid out of cash on hand and proceeds from the IPO.

Amended and Restated Advisory Agreement





On February 17, 2017, HTI entered into the Second Amended and Restated Advisory Agreement (the "Advisory Agreement"). The Advisory Agreement was entered into to reflect amendments to the Amended and Restated Advisory Agreement and was recommended and approved by a Special Committee. The Special Committee retained independent legal counsel and an independent financial advisor to assist the Special Committee in the process. The Advisory Agreement:

- Eliminates any acquisition fees, financing coordination fees, annual subordinated performance fees and real estate commissions payable to the Advisor;
- Aligns the monthly asset management fee payable to the Advisor with equity raised, consistent with market standard. The Advisory Agreement amends the monthly asset management fee from 0.0625% multiplied by the lesser of the cost or fair market value of the Company's assets to \$1.625 million plus one-twelfth of 1.25% of the cumulative net proceeds of any equity (include convertible debt) raised subsequent to the effective date of the Advisory Agreement;
- Provides for a quarterly variable management/incentive fee equal to 15% of the applicable prior quarter's core earnings per share in excess of \$0.375 per share plus 10% of the applicable prior quarter's core earnings per share in excess of \$0.47 per share;
- Extends the initial term until February 2027, subject to the ability to terminate at any time for cause or good reason;
- Provides for a termination right in connection with a change of control or a transition to self-management, subject to the payment of a change of control fee or transition fee. The change of control fee would be equal to the sum of (i) four multiplied by the asset management fee plus (ii) four multiplied by the actual variable management/incentive fee, in each of clauses (i) and (ii), payable for the fiscal quarter immediately prior to the fiscal quarter in which the change of control occurs, plus, (iii) without duplication, the annual increase in the asset management fee resulting from the cumulative net proceeds of any equity raised in respect of the fiscal quarter immediately prior to the fiscal quarter in which the change of control occurs; and
- Allows for the Advisor to assign the Advisory Agreement to any party with expertise in commercial real estate which has, together with its affiliates, over \$100.0 million in assets under management.

Supplemental Information





Distribution Rate:

• On March 9, 2017, HTI filed a current report on Form 8-K to announce that the Board had authorized a reduction in the distribution rate from \$1.70 per share on an annualized basis to \$1.45 per share on an annualized basis. This represents a change in the annualized distribution yield, based on the original purchase price of \$25.00 per share, from 6.8% to 5.8%.

Share Repurchase Program:

- On March 3, 2017, the Board authorized, with respect to repurchase requests received during the fiscal year ended December 31, 2016, the repurchase of shares validly submitted for repurchase in an amount equal to 1.5% of the weighted average number of shares of common stock outstanding during the fiscal year ended December 31, 2015, representing less than all the shares validly submitted for repurchase during the fiscal year ended December 31, 2016. Accordingly, 1.3 million shares for \$27.5 million at a weighted average price per share of \$21.61 (including all shares submitted for death or disability) were approved for repurchase, with repurchases completed in March 2017. Repurchases completed during the year ended December 31, 2016 include 6,660 shares which represent unaccrued repurchases for the year ended December 31, 2015 that were finalized in January 2016.
- Following calendar year 2016, the repurchase periods will return to two semi-annual periods and applicable limitations set forth in the SRP. Repurchases under the SRP for any semi-annual period are limited to a maximum of 2.5% of the weighted average number of shares of common stock of the Company outstanding during the prior fiscal year. Funding for the SRP is limited to proceeds received from issuances of common stock pursuant to the DRIP during the semi-annual period. The Company's SRP is subject to the discretion of the board.

Risk Factors





Our potential risks and uncertainties are presented in the section titled "Item 1A. Risk Factors" disclosed in our Annual Report on Form 10K for the year ended December 31, 2016 and updated in our Quarterly Reports on Form 10-Q from time to time. The following are some of the risks and uncertainties, although not all risks and uncertainties, that could cause our actual results to differ materially from those presented in our forward looking statements:

- Certain of our executive officers and directors are also officers, managers or holders of a direct or indirect controlling interest in Healthcare Trust Advisors, LLC (our "Advisor") and other entities affiliated with AR Global Investments, LLC (the successor business to AR Capital, LLC, "AR Global"), the parent of our sponsor, American Realty Capital VII, LLC (the "Sponsor"). As a result, certain of our executive officers and directors, our Advisor and its affiliates face conflicts of interest, including significant conflicts created by our Advisor's compensation arrangements with us and other investment programs advised by affiliates of AR Global and conflicts in allocating time among these investment programs and us. These conflicts could result in unanticipated actions that adversely affect us.
- Because investment opportunities that are suitable for us may also be suitable for other investment programs advised by affiliates of AR Global, our Advisor and its affiliates face conflicts of interest relating to the purchase of properties and other investments and such conflicts may not be resolved in our favor, meaning that we could invest in less attractive assets, which could reduce the investment return to our stockholders.
- Although we intend to seek a listing of our shares of common stock on a national stock exchange when we believe market conditions are favorable to do so, there is no assurance that our shares of common stock will be listed. No public market currently exists, or may ever exist, for shares of our common stock and our shares are, and may continue to be, illiquid.
- We focus on acquiring and owning a diversified portfolio of healthcare-related assets located in the United States and are subject to risks inherent in concentrating investments in the healthcare industry.
- If our Advisor loses or is unable to obtain qualified personnel, our ability to continue to achieve our investment strategies could be delayed or hindered.
- The healthcare industry is heavily regulated, and new laws or regulations, changes to existing laws or regulations, loss of licensure or failure to obtain licensure could result in the inability of tenants to make lease payments to us.
- We are depending on our Advisor to select investments and conduct our operations. Adverse changes in the financial condition of our Advisor and its affiliates or our relationship with our Advisor could adversely affect us.
- We may be unable to fund distributions from cash flows from operations, or maintain cash distributions or increase distributions over time.
- We are obligated to pay fees, which may be substantial, to our Advisor and its affiliates.

Risk Factors (cont'd)





- We depend on tenants for our revenue and, accordingly, our revenue is dependent upon the success and economic viability of our tenants.
- We may not be able to achieve our rental rate objectives on new and renewal leases and our expenses could be greater, which may impact our results of operations.
- Increases in interest rates could increase the amount of our debt payments and limit our ability to pay distributions.
- Any distributions, especially those not covered by our cash flows from operations, may reduce the amount of capital available for other
 purposes included investment in properties and other permitted investments and may negatively impact the value of our stockholders'
 investment.
- We have not and may not in the future generate cash flows sufficient to pay our distributions to stockholders and, as such, we may be required to fund distributions from borrowings, which may be at unfavorable rates and could restrict the amount we can borrow for investments and other purposes, or depend on our Advisor or our property manager, Healthcare Trust Properties, LLC (the "Property Manager") to waive fees or reimbursement of certain expenses and fees to fund our operations. There is no assurance these entities will waive such amounts or that we will be able to borrow funds at all.
- We are subject to risks associated with any dislocations or liquidity disruptions that may exist or occur in the credit markets of the United States from time to time.
- We are subject to risks associated with changes in general economic, business and political conditions including the possibility of intensified international hostilities, acts of terrorism, and changes in conditions of United States or international lending, capital and financing markets.
- We may fail to continue to qualify to be treated as a real estate investment trust for U.S. federal income tax purposes ("REIT"), which would result in higher taxes, may adversely affect our operations and would reduce the value of an investment in our common stock and the cash available for distributions.
- We may be deemed to be an investment company under the Investment Company Act of 1940, as amended, and thus subject to regulation under the Investment Company Act.
- The offering price and repurchase price for our shares, including shares sold pursuant to our DRIP may not, among other things, accurately reflect the value of our assets and may not represent what a stockholder may receive on a sale of the shares, what they may receive upon a liquidation of our assets and distribution of the net proceeds or what a third party may pay to acquire the Company.

- For account information, including balances and the status of submitted paperwork, please call us at (866) 902-0063
- Financial Advisors may view client accounts, statements and tax forms at www.dstvision.com
- Shareholders may access their accounts at www.ar-global.com



www.HealthcareTrustInc.com